# **Field Reset**



Volunteer Role

# Overview

This document provides an overview of the Field Reset volunteer role, including expectations, skills required, and recommended training. Field Reset volunteers assist the Field Manager and Head Referee with resetting the VEX IQ Challenge Competition field after each match.

**Note:** Students with high energy and younger children do well in this role.

# Responsibility

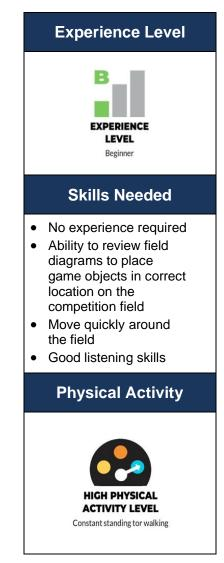
Accurately reset scoring objects and game elements on the VEX IQ Challenge competition field after each match.

#### **Training & Preparation**

- Read this Role Guide document and get familiar with where scoring objects and game elements are placed on the field.
- Study the field diagrams on page two (VRC) and page three (VIQC) of this document for exact placement.


## **On Event Day**

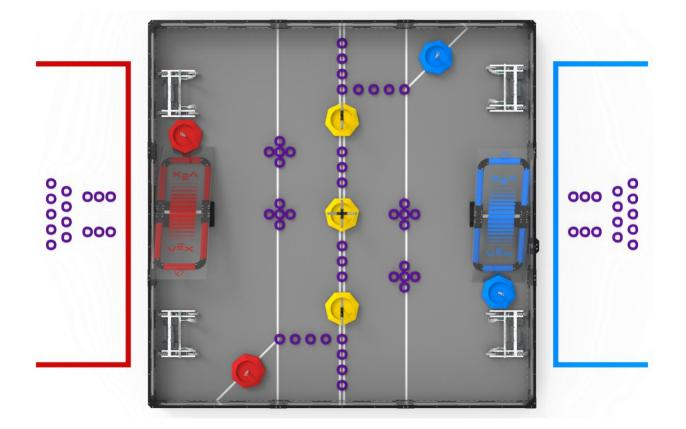
- **Dress Code:** Wear comfortable clothes that are appropriate for a school related event, closed toe shoes, socks, and volunteer t-shirt (if provided).
- **Arrival:** Sign in at Volunteer Check-in, then report to the Head Referee or Field Manager in the game field area.
- **Location:** Report to the game field area 30 minutes before the practice and qualification matches begin. Between matches, sit in assigned area for Field Reset volunteers.
- **Review:** If there are practice matches, practice resetting the fields between matches. A short on- site review may be provided by the Field Manager as needed.



# **VRC Field Reset Process**

- When the "all clear" signal is given by the Head Referee, reset the field with seventy-two (72) Rings and 7 Mobile Goals (2 Red, 2 Blue, and 3 Neutral) correctly. Refer to the diagrams below from the <u>VRC Tipping Point Game Manual</u>.
- Be sure to wear socks when you step on the field tiles (remove shoes).





## **VEX IQ Challenge Field Reset Process**

- When the "all clear" signal is given by the Head Referee, reset the field with Twenty-two (22) balls in their designated areas. Refer to the diagrams below from the <u>VEX IQ Pitching In</u> <u>Game Manual</u>.
- Be careful not to step on the field, as breakage may occur.

